

MENU PATH FOR TAX AGENT REGISTRATION v1

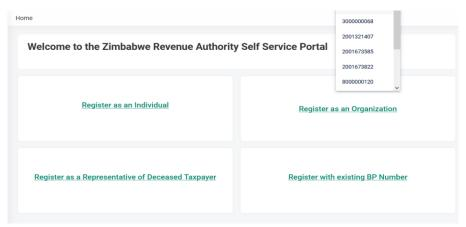
To register as a Tax Agent in TaRMS, Individuals and Organizations should meet the requirements as stated in the Tax Agent (Licensing) Regulations (Statutory Instrument 125 of 2023), and should also have a TIN. The employees of registered Tax Agents who will handle tax affairs on behalf of their employer/organization should have a TIN and also be individually registered as Tax Agents.

To Register as Tax Agent, follow the steps below:

1. Log into Self Service Portal



2. Select the appropriate TIN to be registered as Tax Agent

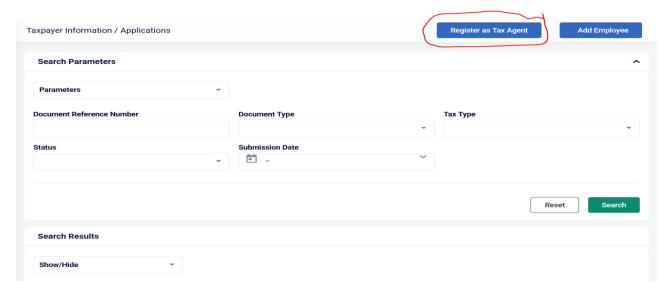




3. Click on Taxpayer Information and select Applications

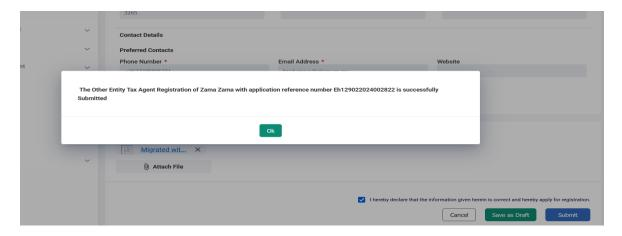


4. Click Register as Tax Agent.





5. An application form which bears the applicant's details appears, attach all the documents as requirement by the Tax Agent (Licensing) Regulations (Statutory Instrument 125 of 2023) and click on **Submit**, and the application is sent to ZIMRA for review and approval if all conditions are met.



- g. Upon approval of the application, the system generates the following:
 - a nine (9) digit License Number
 - Tax Agent Certificate, and
 - a notification to the Tax Agent i
 - Notification by e-mail that the application has been approved.
- h. Where the application is rejected, a notification is sent to the applicant stating the reasons for rejection.

